




DOCUMENTAZIONE FOTOGRAFICA
ESTERNE




DOCUMENTAZIONE FOTOGRAFICA
SUB. 1




DOCUMENTAZIONE FOTOGRAFICA
SUB. 2



DOCUMENTAZIONE FOTOGRAFICA
SUB. 3 - 5




DOCUMENTAZIONE FOTOGRAFICA
SUB. 4 - 6





DOCUMENTAZIONE FOTOGRAFICA
SUB. 7 - 8 - 9




DOCUMENTAZIONE FOTOGRAFICA
SUB. 10




DOCUMENTAZIONE FOTOGRAFICA
SUB. 11 - 13



DOCUMENTAZIONE FOTOGRAFICA
SUB. 12 - 14




DOCUMENTAZIONE FOTOGRAFICA
SUB. 15 - 16 - 17




DOCUMENTAZIONE FOTOGRAFICA
SUB. 18



DOCUMENTAZIONE FOTOGRAFICA
PARTI COMUNI
(vani scala e centrale termica)



DOCUMENTAZIONE FOTOGRAFICA
COPERTURA





DOCUMENTAZIONE FOTOGRAFICA
ESTERNE



DOCUMENTAZIONE FOTOGRAFICA
SUB. 2



DOCUMENTAZIONE FOTOGRAFICA
SUB. 3



DOCUMENTAZIONE FOTOGRAFICA
SUB. 4



DOCUMENTAZIONE FOTOGRAFICA
SUB. 5



DOCUMENTAZIONE FOTOGRAFICA

PARTICELLA 646



PARTICELLA 17



DOCUMENTAZIONE FOTOGRAFICA
SERVITU' DI PASSAGGIO
SU PARTICELLA 17 E 646 LATO SUD

